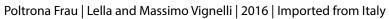
Mesa Due

Poltrona Frau | Lella and Massimo Vignelli | 2016

Mesa Due is Poltrona Frau's second interpretation of its iconic Mesa table. Combining two shapes—a circle and a cone—Mesa Due brings simplicity and elegance together. Tops upholstered in colorful leather or veneered in rich wood tones are supported by a beautiful leather base.

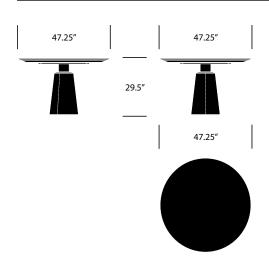
HAWORTH[®] Collection

Mesa Due





Small Round Collaborative Table



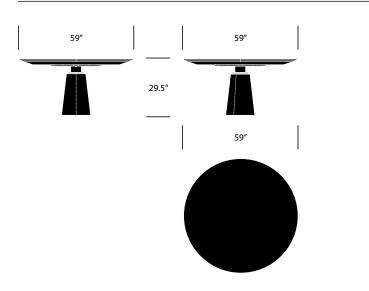
UPHOLSTERY AND FINISHES

Top Leather Pelle Frau[®] Color System (70)

Top Wood Mocha Stained Ash (YR-61) Wenge Stained Ash (YR-32)

Base Leather Pelle Frau[®] Color System (70) Pelle Frau[®] Saddle Extra (GA)

Large Round Collaborative Table



HAWORTH[®] Collection

haworth.com/collection